

Identifying and addressing common fraction misconceptions

Dr Cath Pearn cpearn@unimelb.edu.au





# Identifying and addressing common fraction misconceptions

- Fractions are one of the most challenging mathematical topics to teach and learn.
- Many difficulties arise when students rely on the same strategies they used successfully to solve whole number tasks to solve fraction tasks.
- Misconceptions may not be identified as students can get the correct answers using 'faulty' fractional thinking using their whole number strategies.
- Fractions can be represented in different ways e.g. as part of a length or an area, part of a quantity or as a position on a number line. For some students, changes in representations adds another layer of difficulty.

## **Curriculum expectations**

**Year 1:** Recognise and describe one-half as one of two equal parts of a whole (VCMNA091)

Year 2: Recognise and interpret common uses of halves, quarters and eighths of shapes and collections (VCMNA110) Year 3: Model and represent unit fractions including 1/2, 1/4, 1/3, 1/5 and their multiples to a complete whole (VCMNA136) Year 4

 Investigate equivalent fractions used in contexts (VCMNA157)
Count by quarters, halves and thirds, including with mixed numerals. Locate and represent these fractions on a number line (VCMNA158)



**Year 5**: Compare and order common unit fractions and locate and represent them on a number line <u>(VCMNA187)</u>

- Investigate strategies to solve problems involving addition and subtraction of fractions with the same denominator (VCMNA188)

#### Year 6:

- Compare fractions with related denominators and locate and represent them on a number line (VCMNA211)

- Solve problems involving addition and subtraction of fractions with the same or related denominators (VCMNA212)

- Find a simple fraction of a quantity where the result is a whole number, with and without digital technologies (VCMNA213)



### Why are fractions so difficult?



## **Common misconceptions?**



- 1. What is one-half of 6 counters?
- 2. What is one-third of 6 counters?
- 3. What is two-thirds of 6 counters?
- 4. What is one-quarter of 8 counters?
- 5. What is three-quarters of 8 counters?
- 6. What is three-fifths of 10 counters.



### Finding a fractional part of a whole

#### Think About:

Three-quarters of 8 is 6 and three-fifths of 10 is also 6.

How can two fractional parts give the same answer?



## Finding the whole given the part

- If 5 counters represents one-half of the whole group how many counters in the whole group?
- If 3 counters represents one-quarter of a group how many counters in the group?
- If 4 counters represents two-fifths of the group how many counters in the whole group?
- If 21 counters represents seven-sixths of the group how many counters in the whole group?

Discussion: Why do students (and adults) find these tasks more difficult than the previous tasks?




For this activity you will need **one** paper strip (20 cm long)




• Fold one strip into halves

• Fold the halves in half (quarters)

• Fold the quarters in half (eighths).

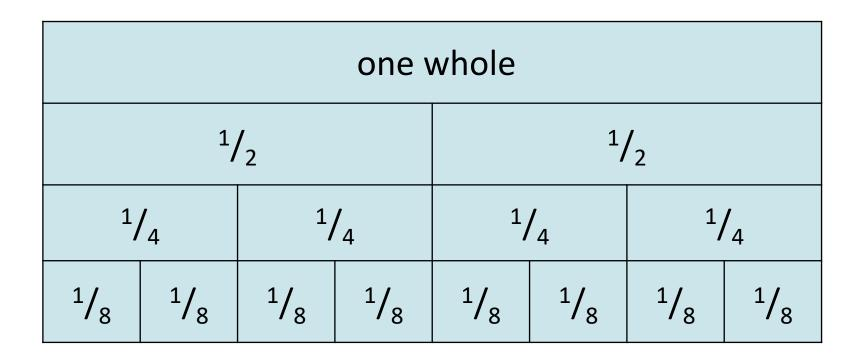


## Use your Fraction Strip to mark the Fraction Wall (and label with unit fractions)





Use your Fraction Strip to mark the Fraction Wall (and label with unit fractions)





## What is the problem?

### This is incorrect:

one whole							
<sup>1</sup> / <sub>2</sub>			<sup>2</sup> / <sub>2</sub>				
1/4		<sup>2</sup> / <sub>4</sub>		3/4		4/4	
1/8	<sup>2</sup> / <sub>8</sub>	<sup>3</sup> / <sub>8</sub>	4/8	<sup>5</sup> / <sub>8</sub>	<sup>6</sup> / <sub>8</sub>	<sup>7</sup> / <sub>8</sub>	<sup>8</sup> / <sub>8</sub>



1. Find fractions which are equivalent to:

2. Find fractions which are smaller than:  $\frac{1}{2}$   $\frac{3}{4}$ 3. Find two fractions which add up to  $\frac{3}{4}$ 

4. Which is larger 
$$\frac{1}{2}$$
 or  $\frac{3}{4}$ ? How do you know?



How do Fraction Walls help students model fractional relationships:

- fraction sizes
- equivalent fractions
- basic addition, subtraction, multiplication and division of fractions?



### Linear model: Number lines

For this activity you need number lines the same length as your paper strips.



Mark the ends of **one** number line 0 and 1.

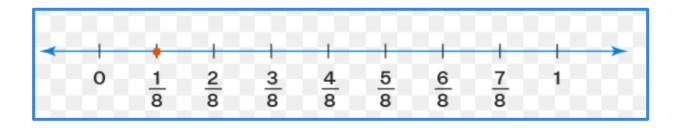
Place the following fractions as accurately as you can:

$$\frac{1}{2}$$
  $\frac{1}{4}$   $\frac{3}{4}$   $\frac{7}{8}$   $\frac{1}{8}$   $\frac{3}{8}$ 

How can you check whether these fractions are in the correct spots on the number line?



## Number line marked in eighths



Remember:

- one-half is equivalent to four-eighths
- one-quarter is equivalent to two-eighths
- three-quarters is equivalent to six-eighths



Mark the ends of a number line 0 and 2.

Place the following fractions as accurately as you can:

$$1/_{2} 8/_{8} 6/_{4} 5/_{8} 12/_{8} 8/_{4} 15/_{8}$$

### Discussion:

How will you check the accuracy of these fractions?



### Discussion:

- What fractional concepts are being developed and/or emphasised through these activities?
- What questions could you ask students as they place the fractions on the number line to draw out their mathematical thinking and/or to further emphasise the fractional concepts?
- How could you make this activity easier for students?
- How could you make this activity more challenging for students?





 $\frac{3}{5}$  or  $\frac{2}{3}$  $\frac{3}{5}$  or  $\frac{5}{8}$  $\frac{3}{5}$  or  $\frac{3}{4}$ 



When Sam was asked to compare  $\frac{3}{5}$  and  $\frac{5}{8}$  he said:

"Three-fifths is larger because there is less of a gap between the three and the five than the five and the eight (in the second fraction)."

We call this gap thinking.



## Which is larger: $\frac{3}{5}$ or $\frac{2}{3}$ ?

misconception	correct	incorrect
larger numerator		
smaller numerator		
larger denominator		
smaller denominator		
smaller sum or product		
larger sum or product		
larger gap		
smaller gap		24



# Which is larger: $\frac{3}{5}$ or $\frac{5}{8}$ ?

misconception	correct	incorrect
larger numerator		
smaller numerator		
larger denominator		
smaller denominator		
smaller sum or product		
larger sum or product		
larger gap		
smaller gap		25



# Which is larger: $\frac{3}{5}$ or $\frac{3}{4}$ ?

misconception	correct	incorrect
larger numerator		
smaller numerator		
larger denominator		
smaller denominator		
smaller sum or product		
larger sum or product		
larger gap		
smaller gap		26



## Which is larger?

misconception	$\frac{3}{5}$ or $\frac{2}{3}$	$\frac{3}{5}$ or $\frac{5}{8}$	$\frac{3}{5}$ or $\frac{3}{4}$
larger numerator		yes	
smaller numerator	yes		
larger denominator		yes	yes
smaller denominator	yes		
smaller sum or product	yes		
larger sum or product		yes	yes
larger gap		yes	
smaller gap	yes		yes



**Year 5:** Compare and order common unit fractions and locate and represent them on a number line <u>(VCMNA187)</u>

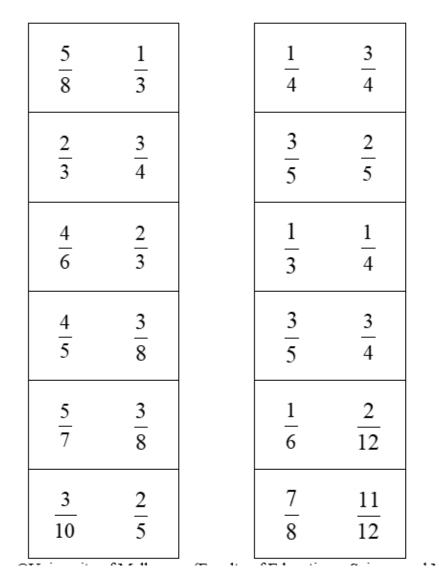
**Year 6:** Compare fractions with related denominators and locate and represent them on a number line (VCMNA211)

**Year 7:** Compare fractions using equivalence. Locate and represent positive and negative fractions and mixed numbers on a number line <u>(VCMNA242)</u>



### **Comparing** Fractions **Diagnostic Test**

http://www.smartvic.com/teac her/mdc/number/N35007P.ht ml For each pair of fractions, either CIRCLE the larger fraction, OR write = between them



<sup>-</sup> 29



**Year 5:** Investigate strategies to solve problems involving addition and subtraction of fractions with the same denominator (VCMNA188)

**Year 6:** Solve problems involving addition and subtraction of fractions with the same or related denominators (VCMNA212)

### Year 7:

 Solve problems involving addition and subtraction of fractions, including those with unrelated denominators (VCMNA243)

- Multiply and divide fractions and decimals using efficient written strategies and digital technologies (VCMNA244)



## **Connecting fractions and decimals**

### Year 4

Recognise that the place value system can be extended to tenths and hundredths. Make connections between fractions and decimal notation (VCMNA159)

#### Year 5

Recognise that the place value system can be extended beyond hundredths (VCMNA189)

Compare, order and represent decimals (VCMNA190)

### Year 6

Make connections between equivalent fractions, decimals and percentages (VCMNA217)



## Thank you

**Identifier first line** Second line



#### COMMONWEALTH OF AUSTRALIA

Copyright Regulations 1969

#### Warning

This material has been reproduced and communicated to you by or on behalf of the University of Melbourne pursuant to Part VB of the *Copyright Act 1968 (the Act)*.

The material in this communication may be subject to copyright under the Act. Any further copying or communication of this material by you may be the subject of copyright protection under the Act.

Do not remove this notice